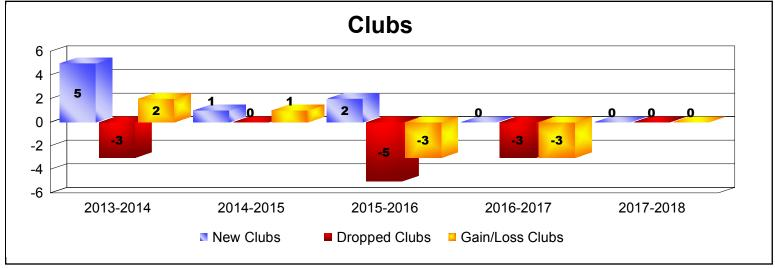
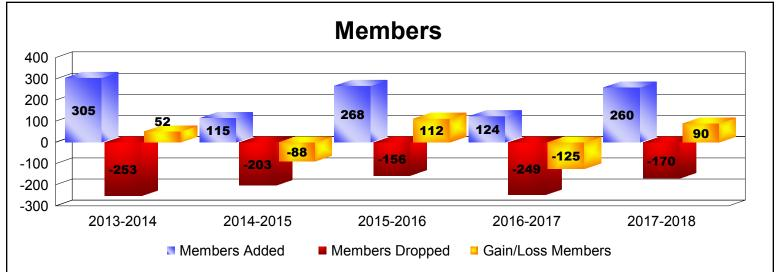
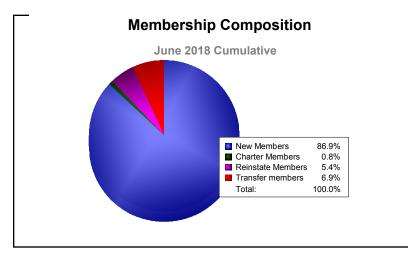
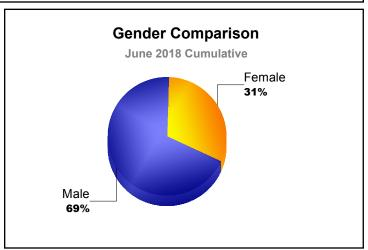
District 105EA As of June 2018 Cumulative

Year	New Clubs	Dropped Clubs	Gain/ Loss Clubs	New Members	Charter Members	Reinstate Members	Transfer Members	Total Member Added	Total Members Dropped	Gain/ Loss Members
2013-2014	5	-3	2	164	119	5	17	305	-253	52
2014-2015	1	0	1	84	22	2	7	115	-203	-88
2015-2016	2	-5	-3	110	146	0	12	268	-156	112
2016-2017	0	-3	-3	91	9	4	20	124	-249	-125
2017-2018	0	0	0	226	2	14	18	260	-170	90
Average	2	-2	-1	135	60	5	15	214	-206	8









MBR0065 Page 1 of 1 8/27/2018 9:22:15AM